

COLORS & POWDER COATING

Textured Colors







Grey Fine Texture



Bronze Fine Texture



Brown Fine Texture



Black Fine Texture

Non Textured Colors



Gloss White



Gloss Beige



Sandy Shore



Ninety Bronze



Speckled Walnut



Chocolate

Satin Black

Colors shown are a close approximation of the true color. Please request actual samples for accurate powder coating colors.

Exclusive Powder Coating Process

DSI is an industry leader in Powder Coated Aluminum Products. State-of-the-art technology is used to provide a high-quality and durable finish that is more resistant to the effects of impacts, chemicals, ultraviolet light, moisture, and extreme weather conditions.

The process begins with a system certified by the Powder Coating Institute (PCI) and continues with the American Architectural Manufacturers Association (AAMA) / Fenestration and Glazing Industry Alliance (FGIA) verifying our Powder Coating. These stringent processes provide homeowners with peace of mind in their investment.

Our Aluminum Lifetime Limited Warranty includes a Fade Warranty as well as a Salt and Abrasive Environments Warranty providing one of the best warranties in the industry.



The raw premiumgrade aluminum is inspected to be free of blemishes and is not exposed to the outdoor elements.



The product enters a heated acidic cleaning stage to remove extrusion debris and fabrication oils.



Clean: City water rinse Cleaner: Recycling reverse osmosis water rinse Cleanest: Pure reverse osmosis water rinse Sealer: Dried-in-place aluminum sealer



blast removes water drops from the pre-treated aluminum. A convection oven completes the dryoff process.

A 200 MPH air



Powder is applied with 18 automated and 2 manual spray guns. Compressed process air is dried to -35°F Dew Point for superior adhesion.




The powder coating is then bonded and adhered to the aluminum substrate in a 400 degree cure stage.



Check out DSI's newest gem: the Westbury Sorrento Mesh Railing. Kick your outdoor setup up a notch with a slick, modern vibe, and tough build. Crafted with top of the line materials and precision engineering, Sorrento Mesh Railing nails both style and sturdiness. Say hello to safety without sacrificing style – your deck or patio is about to get a major upgrade!


SORRENTO (C60)




Product Details

Models	Section Type	Straight Section Lengths	Infill	Stair Section Lengths	Heights	Sections Include
Sorrento (C60)	Assembled	4', 5', 6',	2-3/8" Stainless Steel Mesh	N/A We suggest Tuscany or VertiCable stair sections with the Sorrento Railing	36", 42"	Assembled Section, Wall Mounts (4), End Cover Brackets (4), Installation Instructions

Features

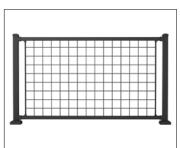


For a Stainless Steel look, a clear Powder Coated Mesh Option is available



Matching Adjustable Gates in 36"W, 48"W, and 60"W Single Gate Openings

Coming Soon



Optional 3-5/8" Stainless Steel Mesh infill coming later 2024

POSTS

& ACCESSORIES

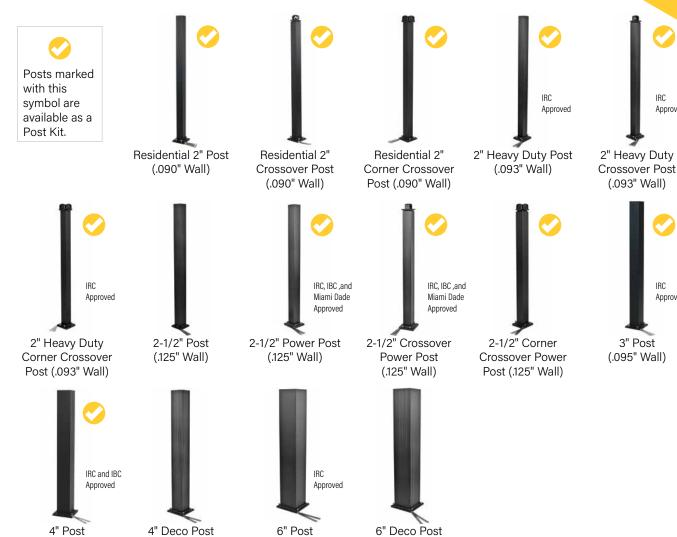


Approved

IRC.

Approved

Posts with Plates



(.125" Wall)

Caps



(.125" Wall)


Flat Cap 2", 2-1/2", 3", 4", 6"



(.090" Wall)

Ball Cap 2", 2-1/2", 4"

Flair



(.090" Wall)

Flair (2-piece) 2", 2-1/2", 3", 4", 6"